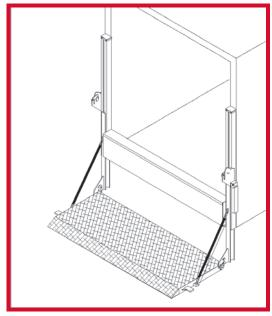


STANDARD

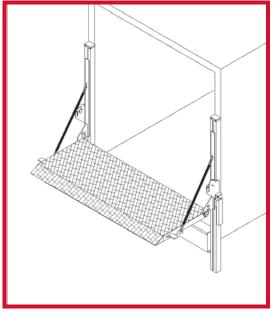


FEATURING:

- *NEW* Sliders w/Bottom Rollers
- NEW Stronger Frame Design
- *NEW* **2** piece platform options
- Fully Enclosed Pump and Cylinder
- Steel/Aluminum Platforms
- Level Ride Platform
- Auto Safety Latch System
- 1250 to 3000 Lb. Capacities
- Torsion Assist Platform Closing



ABOVE BED

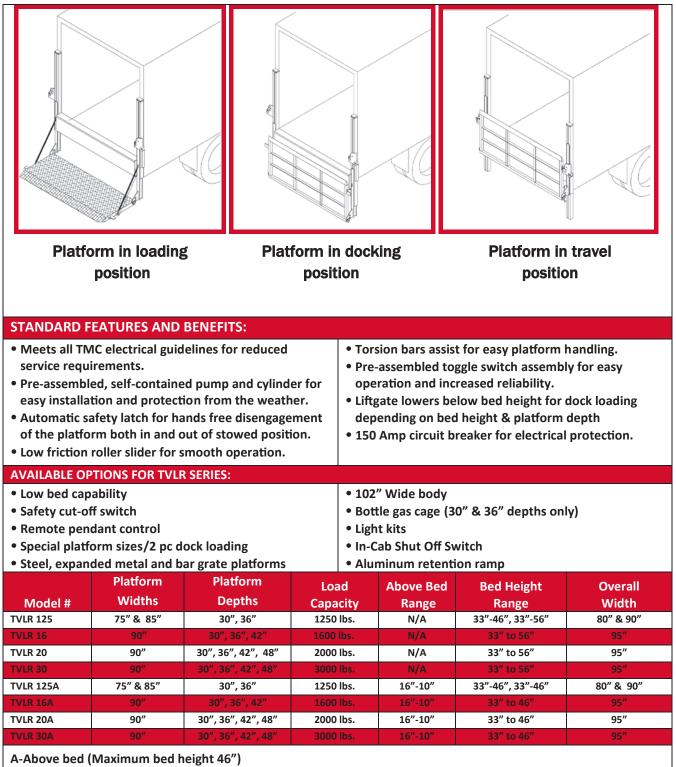


Designed for the use on van and stake bodies, cutaways, and step-vans, the *NEW AND IMPROVED* Thieman TVLR railgate series is a reliable, low-maintenance, general-purpose liftgate.

This popular railgate has a wide range of lift capacities and is available for above-bed and special low-bed application. If overall weight is a concern the Thieman all aluminum AATVLR could be the right answer.

With its many standard features and versatile options, the *NEW AND IMPROVED* Thieman TVLR series, continues to be the future of general purpose railgates.

Steel Frame and Platform



*For special bed heights and platform sizes, contact the factory.

Application: Van Bodies, Stake Bodies, and Trailers

All Steel platforms have 5" ramps

Steel Frame Aluminum Platform

Platform in loading			Platform in docking		P	Platform in travel		
position			position			position		
STANDARD F	EATUR <mark>ES A</mark> NI	D BENEFI	ГS:					
 requirements. Pre-assembled, self-contained pump and cylinder for easy installation and protection from the weather. Automatic safety latch for hands free disengagement of the platform both in and out of stowed position. Low friction roller slider for smooth operation. 				 Torsion bars assist for easy platform handling. Pre-assembled toggle switch assembly for easy operation and increased reliability. Liftgate lowers below bed height for dock loading depending on bed height & platform depth 150 Amp circuit breaker for electrical protection. 				
AVAILABLE OP	TIONS FOR TVI	LR-AL SER	IES:	T				
 Low bed capability Safety cut-off switch Remote pendant control Special platform sizes/2 pc dock loading 102" Wide body 				 Bottle gas cage (30" & 36" depths only) Light kits In-Cab Shut Off Switch Aluminum retention ramp Foot activated cart stop (single or dual) 				
	Platform		Platform	Load	Above Bed	Bed Height	Overall	
Model #	Widths		Depths	Capacity	Range	Range	Width	
	75" & 85"		12", 48", 54", 60"	1250 lbs.	N/A	33"-46", 33"-56"	80" & 90"	
TVLR 125AL		30", 36", 4	12", 48", 54", 60" 66", 72"	1600 lbs.	N/A	33" to 56"	95″	
TVLR 16AL	90"			1 2000 lbs	N/A	33" to 56"	95″	
TVLR 16AL TVLR 20AL	90"		12", 48", 54", 60" 66", 72"	2000 lbs.				
TVLR 16AL TVLR 20AL TVLR 30AL	90" 90"	42", 48", 5	64", 60", 66", 72"	3000 lbs.	N/A "	33" to 56"	95″	
TVLR 16AL TVLR 20AL TVLR 30AL TVLR 125A-AL	90" 90" 75" & 85"	42", 48", 5 30", 36", 4	64", 60", 66", 72" 12", 48", 54", 60"	3000 lbs. 1250 lbs.	N/A " 16"-10"	33" to 56" 33"-46", 33"-46"	<mark>95"</mark> 80" & 90"	
TVLR 16AL TVLR 20AL TVLR 30AL TVLR 125A-AL TVLR 16A-AL	90" 90" 75" & 85" 90"	42", 48", 5 30", 36", 4 30", 36", 4	64", 60", 66", 72" 12", 48", 54", 60" 12", 48", 54", 60" 66", 72"	3000 lbs. 1250 lbs. 1600 lbs.	N/A " 16"-10" 16"-10"	33" to 56" 33"-46", 33"-46" 33" to 46"	95" 80" & 90" 95"	
TVLR 16AL TVLR 20AL TVLR 30AL TVLR 125A-AL	90" 90" 75" & 85"	42", 48", 5 30", 36", 4 30", 36", 4 30", 36", 4	64", 60", 66", 72" 12", 48", 54", 60"	3000 lbs. 1250 lbs.	N/A " 16"-10"	33" to 56" 33"-46", 33"-46"	<mark>95"</mark> 80" & 90"	

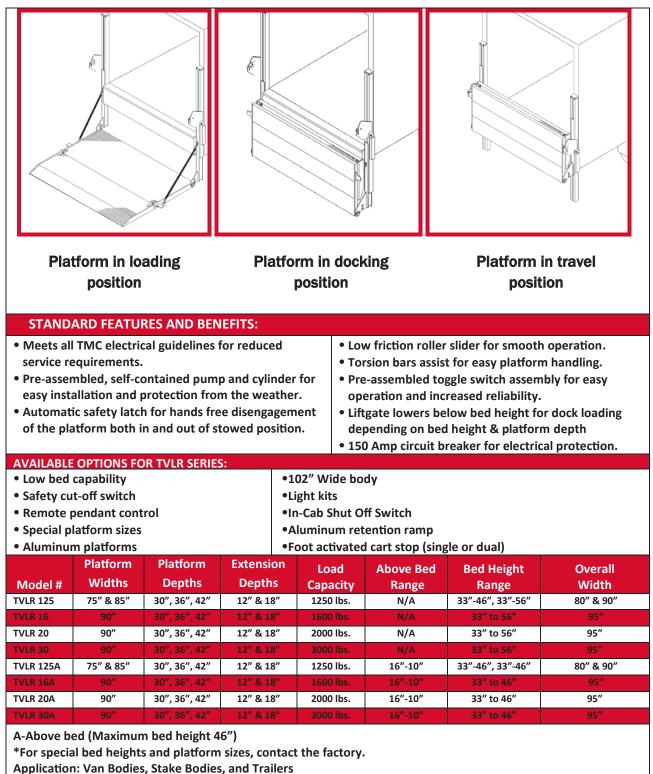
A-Above bed (iviaximum bed neight 46")

*For special bed heights and platform sizes, contact the factory.

Application: Van Bodies, Stake Bodies, and Trailer

All Aluminum platforms have 6" ramps

Steel Frame 2 Pc (Dockload) Platform



All Aluminum platforms have 6" ramps



600 East Wayne Street Celina, Ohio 45822 Phone: 800-524-5210 Fax: 419-586-9724 <u>www.thieman.com</u> info@thiemantailgates.com